


2300W SERIES BLACK | WHITE

3400W SERIES BLACK | WHITE





# PLATINUM SMART-HEAT™ ELECTRIC

Available in black and white, our Platinum Smart-Heat™ Electric heater is specifically suited for low-clearance and design-focused spaces. This slim-line, stainless steel unit spreads comfort evenly in its space, all while minimising light emission and blending seamlessly into the background with our recess mounting solutions.

# SPECIFICATIONS

Reference the specification guide below to help you select the correct solution for your needs.

MODEL NUMBER	2300W SERIES	3400W SERIES
FUEL TYPE	ELECTRIC	ELECTRIC
COLOUR	BLACK   WHITE	BLACK   WHITE
HEAT AREA	6M <sup>2</sup>	10M <sup>2</sup>
RATED CURRENT	220 - 240V/9.6A	220 - 240V/14.2A
MINIMUM FLOOR CLEARANCE	1800MM	1800MM

#### MOUNTING OPTIONS

CEILING MOUNT	$\checkmark$	$\checkmark$
WALL MOUNT	$\checkmark$	$\checkmark$
RECESSED   FLUSH MOUNT	$\checkmark$	$\checkmark$
CEILING POLE MOUNT	$\checkmark$	$\checkmark$
FREESTANDING	-	_

#### CONTROL OPTIONS

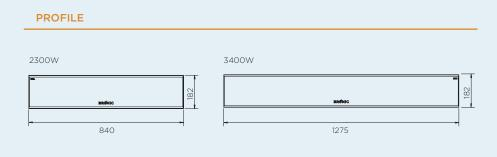
ON   OFF	$\checkmark$	$\checkmark$	
DIMMER	$\checkmark$	$\checkmark$	
MASTER REMOTE *	$\checkmark$	$\checkmark$	

\* Control up to six zones of heaters with unlimited heaters per zone from a single control. Works only with dimming controllers. Control operates within 30m of heaters.

Measurements displayed within this document are minimum requirements for installation. Bromic takes no responsibility for incorrect or non-compliant installations. All measurement in this document are displayed in mm.

### DIMENSIONS

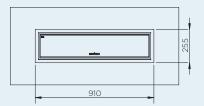
With a wide range of sizes available, find the ideal heater to suit your outdoor space.




### **CEILING RECESS**

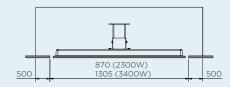
CEILING RECESS FRAME 2300W

CEILING RECESS FRAME 3400W

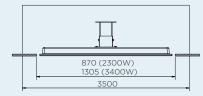


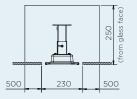


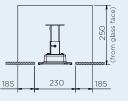
MINIMUM CAVITY OPTION 1



MINIMUM CAVITY OPTION 2



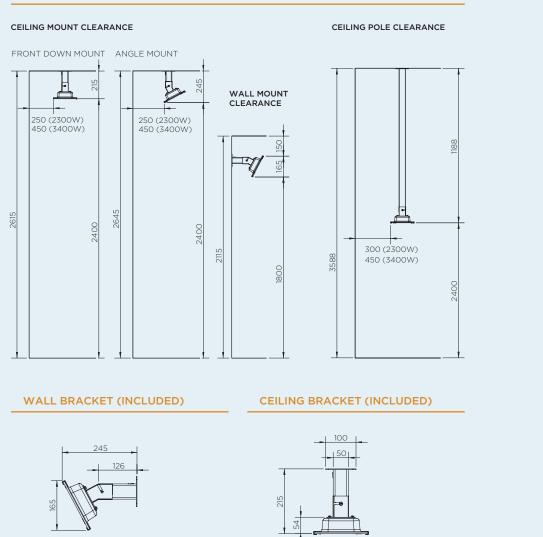




# MOUNT OPTIONS


With a wide array of mounting options, Bromic offers solutions to compliment any décor and provide functionality for ambiance and comfort.

### **CEILING & WALL MOUNT**

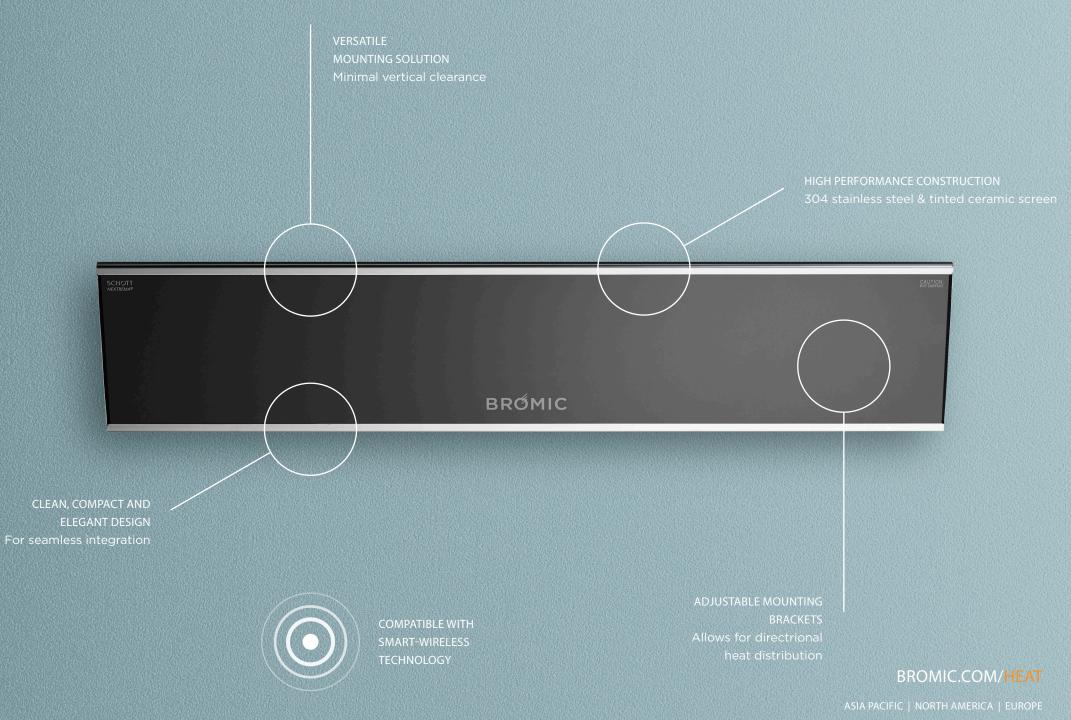


### **HEATING REACH**

Creating ideal comfort levels, Bromic heaters offer a variety of heat distribution options to suit your outdoor heating needs.







Bromic pursues a policy of continuing improvement in design and performance of its products. The right is therefore reserved to vary specifications without notice.